NA36N6555TS

36" Gas Cooktop



Stainless Steel

Features

- WiFi Connectivity
- Powerful Cooktop
 - Right Front: 13K BTULeft Front: 9.5K BTU
 - Right Rear: 5K BTU
 - Left Rear: 9.5K BTU
 - Center: Dual, 19K BTU (Oval)
- Cast Iron 3-Piece Grates
- Sealed Burners
- Burner On/Off Monitoring

Convenience

- Dishwasher Safe Grates
- LP Conversion Kit





19K Power Burner



LED Illuminated Backlit Knobs

Signature Features

19K Power Burner

Powerful burner boils water faster.

Griddle

 Cook breakfast foods, grill sandwiches, or sauté vegetables on the griddle.

LED Illuminated Backlit Knobs

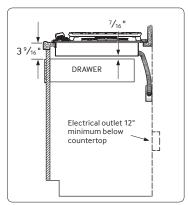
• Visually lets you know your cooktop is on, even at a distance.

NA36N6555TS

36" Gas Cooktop

Installing Your Cooktop

Can be installed over a single oven.

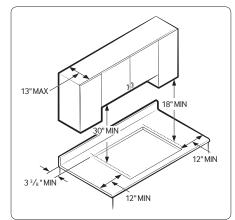


All horizontal clearances must be maintained for a minimum of 18" above the cooking surface.

Allow 7/16" minimum vertical clearance from the cooktop bottom (or 39/16") minimum depth from the countertop) to any combustible surfaces, including the upper edge of a drawer installed below the cooktop.

See built-in oven installation for complete installation instructions.

Maintain the following minimum clearance dimensions.



Total Power (BTU)

■ 56K

Power Source

■ 120V/60Hz

Gas Cooktop (BTU)

- Right Front: 13K
- Left Front: 9.5K
- Right Rear: 5K Simmer
- Left Rear: 9.5K
- Center: 19K (Dual)

Warranty

One (1) Year All Parts and Labour

Dimensions

Cabinet Sides

90° Elbow

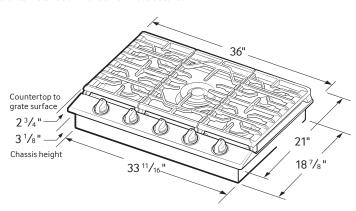
Cooktop Dimensions

Refer to installation manual for more details.

View from Front of Cooktop

5" to Center of 2" Dia.

2" Dia. Hole 207/8" from front of countertop to hole center



COLOUR	MODEL#	UPC CODE
Stainless Steel	NA36N6555TS	887276183237

Cut-out Dimensions of Countertop

